Experimental Study on Production of Biogas from Kitchen Waste

Dr. Karthik C¹, S. Reddemma², K Sai Avinash³, P. Sowjanya⁴, K Anand Kumar⁵, M. Vijay Nayak⁶, and T. Vamsi⁷

^{1,2}Assistant Professor, Department of Civil Engineering, PACE Institute of Technology and Sciences, Ongole, Andhra Pradesh, India
^{3,4,5,6,7}B. Tech Student, Department of Civil Engineering, PACE Institute of Technology and Sciences, Ongole,

Andhra Pradesh, India

Correspondence should be addressed to S. Reddemma; reddemma_s@pace.ac.in

Copyright © 2023 Made S. Reddemma et al. This is an open-access article distributed under the Creative Commons Attribution License, which permits unrestricted use, distribution, and reproduction in any medium, provided the original work is properly cited.

ABSTRACT- In our institute we have four hostels and all having their own individual mess, where daily a large amount of kitchen waste is obtained which can be utilized for better purposes. Biogas production requires Anaerobic digestion. Project was to create an Organic Processing Facility to create biogas which will be more cost effective, eco-friendly, cut down on land fill waste, generate a high-quality renewable fuel, and reduce carbon dioxide & methane emissions. Overall, by creating a biogas reactor on campus in the backyard of our hostels will be beneficial. Kitchen (food waste) was collected from different hostels of PACE IT & S Mess as feed stock for our reactor which works as an aerobic digester system to produce biogas energy. The anaerobic digestion of kitchen waste produces biogas, a valuable energy resource Anaerobic digestion is a microbial process for production of biogas, which consist of Primarily methane (CH4) & carbon dioxide (CO2). Biogas can be used as energy source and also for numerous purposes. But any possible applications require knowledge & information about the composition and quantity of constituents in the biogas produced. The continuously-fed digester requires addition of sodium hydroxide (NaOH) to maintain the alkalinity and pH to 7. For this reactor we have prepared our Inoculum than we installed batch reactors, to which inoculum of previous cow dung slurry along with the kitchen waste was added to develop our own Inoculum. A combination of these mixed inoculum was used for biogas production at 37°C in laboratory (small scale) reactor (20L capacity) In our study, the production of biogas and methane is done from the starch-rich and sugary material and is determined at laboratory scale using the simple digesters.

KEYWORDS- Anerobic Digestion, BOD, Biogas, Kitchen Waste, Digester.

I. INTRODUCTION

Due to scarcity of petroleum and coal it threatens supply of fuel throughout the world also problem of their combustion leads to research in different corners to get access the new sources of energy, like renewable energy resources. Solar energy, wind energy, different thermal and hydro sources of energy, biogas are all renewable energy resources. But biogas is distinct from other renewable energies because of its characteristics of using, controlling and collecting organic wastes and at the same time producing fertilizer and water for use in agricultural irrigation. Biogas does not have any geo graphical limitations nor does it require advanced technology for producing energy, also it is very simple to use and apply. Deforestation is a very big problem in developing countries like India, most of the part depends on charcoal and fuel-wood for fuel supply which requires cutting of forest. Also due to deforestation It leads to decrease the fertility of land by soil erosion. Use of dung, firewood as energy is also harmful for the health of the masses due to the smoke a rising from them causing air pollution. We need an ecofriendly substitute for energy.

Kitchen waste is organic material having the high calorific value and nutritive value to microbes, that's why efficiency of methane production can be increased by several order of magnitude as said earlier. It means higher efficiency and size of reactor and cost of biogas production is reduced. Also, in most of cities and places, kitchen waste is disposed in land fill or discarded which causes the public health hazards and diseases like malaria, cholera, typhoid. In adequate management of wastes like uncontrolled dumping bears several adverse consequences: It not only leads to polluting surface and groundwater through leach ate and further promotes the breeding of flies, mosquitoes, rats and other disease bearing vectors. Also, it emits unpleasant odour & methane which is a major greenhouse gas contributing to global warming.

Mankind can tackle this problem(threat) successfully with the help of methane, however till now we have not been benefited, because of ignorance of basic sciences – like output of work is dependent on energy available for doing that work. This fact can be seen in current practice so fusing low calorific inputs like cattle dung, distillery effluent, municipal solid waste (MSW) or sewage, in biogas plants, making methane generation highly inefficient. We can make this system extremely efficient by using kitchen waste/ food wastes.

The proper disposal of PACE ITS Hostel kitchen waste will be done in eco-friendly and cost-effective way.

While calculating the cost effectiveness of waste disposal we have to think more than monetary prospects. The dumping of food in places and making the places unhygienic can be taken good care of. It adds to the value of such Biogas plants. Using the natural processes like microorganism's kitchen waste & biodegradable waste viz paper, pulp can be utilized

In recent times varied technological modifications and improvements have been introduced to diminish the costs for the production of biogas. Different Methods have been developed to increase speed of fermentation for the bacteria gas producers, reduction of the size of the reactors, the use of starchy, sugary materials for their production, the modification of the feeding materials for fermentation and the exit of the effluent for their better employment, as well as compaction of the equipment to produce gas in small places like back-yard, among others. Larger facilities operating costs can be reduced, per unit, to the point that, in the current economic framework, very large Anaerobic Digestion facilities can be profitable whereas small ones are not this is what is Economics of scale. If energy prices continue to rise and the demand for local waste treatment, and fertilizers increases, this frame work may change.

II. **BIOGAS**

Biogas is produced by bacteria through the biodegradation of organic material under an aerobic condition. Natural generation of biogas is an important part of bio-geochemical carbon cycle. It can be used both in rural and urban areas.

|--|

Component	Concentration(by volume)
Methane(CH ₄)	55-60%
Carbon dioxide (CO ₂)	35-40%
Water(H ₂ O)	2-7%
Hydrogen sulphide (H ₂ S)	20-20,000 ppm(2%)
Ammonia(NH ₃)	0-0.05%
Nitrogen(N)	0-2%
Oxygen(O ₂)	0-2%
Hydrogen(H)	0-1%

CHARACTERSTICS OF BIOGAS III.

Composition of biogas depends upon feed material also. Biogas is about 20% lighter than air has an ignition temperature in range of 650 to 750 °C. An odorless &colorless gas that burns with blue flame similar to LPG gas. Its caloric value is 20 Mega Joules (MJ) /m³ and it usually burns with 60% efficiency in a conventional biogas stove.

This gas is useful as fuel to substitute firewood, cowdung, petrol, LPG, diesel, & electricity, depending on the nature of the task, and local supply conditions and constraints.

Biogas digestor systems provides a residue organic waste, after its anaerobic digestion(AD) that has superior nutrient qualities over normal organic fertilizer, as it is in the form of ammonia and can be used as manure. Anaerobic biogas digesters also function as waste disposal systems, particularly for human wastes, and can, therefore, prevent potential sources of environmental contamination and the spread of pathogens and diseasecausing bacteria. Biogas technology is particularly valuable in agricultural residual treatment of animal excreta and kitchen refuse(residuals).

Properties of Biogas *A*.

1. Change in volume as a function of temperature and pressure.

2. Change in calorific value as function of temperature, pressure and water vapour content.

3. Change in water vapour as a function of temperature and pressure.

В. Factors Affecting Yield And Production of Biogas

Many factors affecting the fermentation process of substances under an aerobic condition are,

- The quantity and nature of organic matter
- The temperature
- Acidity and alkalinity(pHvalue)ofsubstrate
- The flow and dilution of material

E C i i	
Energy Content	6-6.5kWh/m3
Fuel Equivalent	0.6-0.65loil/m3 biogas
Explosion Limits	6-12% biogas in air
Ignition Temperature	650-750*C
Critical Pressure	75-89bar
Critical temperature	-82.5*C
Normal Density	1.2kg/m3
Smell	Badeggs

Benefits of Biogas Technology:

- Production of energy.
- Transformation of organic wastes to very high-quality fertilizer.
- Improvement of hygienic conditions through reduction of pathogens.
- Environmental advantages through protection of soil, water, air etc.
- Micro-economic benefits by energy and fertilizer substitutes.
- Macro-economic benefits through decentralizes energy generation and environmental protection.

С. **Production Process**

A typical biogas system consists of the following components:

- Manu recollection
- Anaerobic digester •
- Effluent storage
- Gas handling •
- Gas use.

Biogas is a renewable form of energy. Methanogens (methane producing bacteria) are last link in a chain of micro-organisms which degrade organic material and returns product of decomposition to the environment.

IV. PRINCIPLES FOR PRODUCTION OF BIOGAS

Organic substances exist in wide variety from living beings to dead organisms. Organic matters are composed of Carbon (C), combined with elements such as Hydrogen (H), Oxygen(O), Nitrogen (N), Sulphur (S) to form variety of organic compounds such as carbohydrates, proteins & lipids. In nature MOs (microorganisms), through digestion process breaks the complex carbon into smaller substances.

There are 2 types of digestion process:

- Aerobic digestion.
- Anaerobic digestion.

The digestion process occurring in *presence of Oxygen* is called Aerobic digestion and produces mixtures of gases having carbon dioxide (CO_2) , one of the main "green houses" responsible for global warming.

The digestion process occurring *without (absence) oxygen* is called Anaerobic digestion which generates mixtures of gases. The gas produced which is mainly methane produces 5200-5800KJ/m3 which when burned at normal room temperature and presents a viable environmentally friendly energy source to replace fossil fuels (non-renewable).

V. ANAEROBIC DIGESTION

It is also referred to as bio-methanization, is a natural process that takes place in absence of air (oxygen). It involves biochemical decomposition of complex organic material by various biochemical processes with release of energy rich biogas and production of nutrious effluents. *Biological Process(Microbiology):*

- Hydrolysis
- Acidification
- Methanogenesis

A. Hydrolysis

In the first step the organic matter is enzymolysed externally by extra cellular enzymes, cellulose, amylase, protease & lipase of micro-organisms. Bacteria decompose long chains of complex carbohydrates, proteins & lipids into small chains. For example, Polysaccharides are converted into monosaccharide. Proteins are split into peptides and amino acids.

B. Acidification

Acid-producing bacteria involved this step, convert the intermediates of fermenting bacteria into aceticacid, hydrogen and carbon dioxide. These bacteria are anaerobic and can grow under acidic conditions. To produce acetic acid, they need oxygen and carbon. For this, they use dissolved O2 or bounded-oxygen. Here by the acid-producing bacteria creates an aerobic condition which is essential for the methane producing micro-organisms. Also, they reduce the compounds with low molecular weights into alcohols, organic acids, amino acids, carbon dioxide, hydrogen sulphide and traces of methane. From a chemical point, this process is partially endergonic (i.e., only possible with energy input), since bacteria lone are not capable of sustaining that type of reaction.

C. Methanogenesis

(Methane formation) Methane-producing bacteria, which were involved in the third step, decompose compounds having low molecular weight. They utilize hydrogen, carbon dioxide and acetic acid to form methane and carbon dioxide. Under natural conditions, CH4 producing microorganisms occur to the extent that anaerobic conditions are provided, e.g. under water (for example in marine sediments), and in marshes. They are basically anaerobic and very sensitive to environmental changes, if any occurs. The methanogenic bacteria belong to the archae bacterium, i.e., to a group of bacteria with heterogeneous morphology and lot of common biochemical and molecular-biological properties that distinguishes them from other bacteria. The main difference lies in the makeup of the bacteria's cell walls.

D. Symbiosis of bacteria

Methane and acid-producing bacteria act in a symbiotically manner. Acid producing bacteria create an atmosphere with ideal parameters for me than eproducing bacteria (anaerobic conditions, compounds with a low molecular weight). On the other hand, methane-producing micro- organisms use the intermediates of the acid producing bacteria. Without consuming them, toxic conditions for the acid-producing microorganisms would develop. In real time fermentation processes the metabolic actions of various bacteria acts in a design. No single bacteria are able to produce fermentation products alone as it requires others too.

E. Flow Chartf or Biodegradation

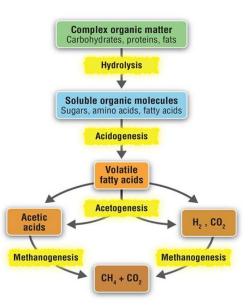


Figure 1: Flow chart of an aerobic digestion

VI. LITERATURE REVIEW

ARTI – appropriate rural technology of India, Pune (2003) has developed a compact biogas plant which uses waste food rather than any cow dung as feed stock, to supply biogas for cooking. The plant is sufficiently compact to be used by urban households, and about 2000 are currently in use –both in urban and rural households in Maharashtra. The design and development of this simple, yet powerful technology for the people, has won

ARTI the Ashden Award for sustainable Energy 2006 in the Food Security category. Dr. Anand Karve (ARTI)developed a compact biogas system that uses starchy or sugary feedstock (waste grain flour, spoilt grain, over ripe or misshapen fruit, non-edible seeds, fruits and rhizomes, green leaves, kitchen waste, leftover food, etc). Just 2 kg of such feed stock produces about 500 g of methane, and the reaction is completed with 24 hours. The conventional biogas systems, using cattle dung, sewerage, etc. use about 40 kg feed stock to produce the same quantity of methane, and require about 40 days to complete the reaction. Thus, from the point of view of conversion of feed stock into methane, the system developed by Dr. Anand Karve^{[2][3]} is 20 times as efficient as the conventional system, and from the point of view of reaction time, it is 40 times as efficient. Thus, overall, the new system is 800 times as efficient as the conventional biogas system.

Hilkiah Igoni^[5] (2008) studied the Effect of Total Solids Concentration of Municipal Solid Waste on the Biogas Produced in an Anaerobic Continuous Digester. The total solids (TS)concentration of the waste influences the pH, temperature and effectiveness of the micro-organisms in the decomposition process. They investigated various concentrations of the TS of MSW in an anaerobic continuously stirred tank reactor (CSTR) and the corresponding amounts of biogas produced, in order to determine conditions for optimum gas production. The results show that when the percentage total solids (PTS) of municipal solid waste in an anaerobic continuous digestion process increases, there is a corresponding geometric increase for biogas produced. A statistical analysis of the relationship between the volume of biogas produced and the percentage total solids concentration established that the former is a power function of the latter, indicating that at some point in the increase of the TS, no further rise in the volume of the biogas would be obtained.

Kumar et al., (2004) investigated the reactivity of methane. They concluded that it has more than 20 times the global warming potential of carbon dioxide and that the concentration of it in the atmosphere is increasing with one to two percent per year. The article continues by high lighting that about 3to19% of anthropogenic sources of methane originate from landfills.

Shalini Singh [4] etal. (2000) studied the increased biogas production using microbial stimulants. They studied the effect of microbial stimulant aqua san and teresan on biogas yield from cattle dung and combined residue of cattle dung and kitchen waste respectively. The result shows that dual addition of aquasan to cattle dung on day 1 and day 15 increased the gas production by 55% over un amended cattle dung and addition of teresan to cattle dung: kitchen waste (1:1) mixed residue15 increased gas production.

Lissens et al. (2004) completed a study on a biogas operation to increase the total biogas yield from 50% available biogas to 90% using several treatments including: a mesophilic laboratory scale continuously stirred tank reactor, an up-flow bio film reactor, a fiber liquefaction reactor releasing the bacteria *Fibro bacter succinogenes* and a system that adds water during the process. These methods were sufficient in bringing about large increases to the total yield; however, the study was under a very controlled method, which leaves room for error when used under varying conditions. However, Bouallaguietal (2004) did determine that minor influxes in temperature do not severely impact the anaerobic digestion for biogas production.

As Tale ghani and Kia (2005) observed, the resource limitation of fossil fuels and the problems arising from their combustion has led to widespread research on the accessibility of new and renewable energy resources. Solar, wind, thermal and hydrosources, and biogas are all renewable energy resources. But what makes biogas distinct from other renewable energies is its importance in controlling and collecting organic waste material and at the same time producing fertilizer and water for use in agricultural irrigation. Biogas does not have any geographical limitations or requires advanced technology for producing energy, nor is it complex or monopolistic.

Murphy, Mc Keog, and Kiely (2004) completed a study in Ireland analyzing the usages of biogas and bio fuels. This study provides a detailed summary of comparisons with other fuel sources with regards to its effect on the environment, finical dependence, and functioning of the plant. One of the conclusions the study found was a greater economic advantage with utilizing bio fuels for transport rather than power production; however, power generation was more permanent and has less maintenance demands.

Thomsen teal. (2004) found that increasing oxygen pressure during wet oxidation on the digested bio waste increased the total amount of methane yield. Specifically, the yield which is normally 50 to 60% increased by 35 to 40% demonstrating the increased ability to retrieve methane to produce economic benefits.

Carrasco etal. (2004) studied the feasibility for dairy cow waste to be used in anaerobic digestive systems. Because the animal's wastes are more reactive than other cow wastes, the study suggests dairy cow wastes should be chosen over other animal wastes.

Jantsch and Mattiasson (2004) discuss how anaerobic digestion is a suitable method for the treatment of wastewater and organic wastes, yielding biogas as a useful by-product. However, due to in stabilities in startup and operation it is often not considered. A common way of preventing instability problems and avoiding acidification in anaerobic digesters is to keep the organic load of the digester far below its maximum capacity. There are a large number of factors which affect biogas efficiency including: production environmental conditions such as pH, temperature, type and quality of substrate; mixing; high organic loading; formation of high volatile fatty acids; and in adequate alkalinity.

Jong Won Kang et al (2010) studied the On-site Removal of H₂S from Biogas Produced by Food Waste using an Aerobic Sludge Bio filter for Steam Reforming Processing. They show that A bio filter containing immobilized aerobic sludge was successfully adapted for the removal of H2S and CO2 from the biogas produced using food waste. The bio filter efficiently removed99% of 1,058 ppmv H₂S from biogas produced by food waste treatment system at a retention time of 400sec. Themaximum observed removal rate was 359g-H₂S/m³/h with an average mass loading rate of 14.7 g- $H_2S/m^3/h$ for the large-scale bio filter. The large-scale bio filter using a mixed culture system showed better H₂S

removal capability than bio filters using specific bacteria strains. In the kinetic analysis, the maximum H_2S removal rate (Vm) and half saturation constant (Ks) were calculated to be 842.6 g- $H_2S/m^3/h$ and 2.2 mg/L, respectively. Syngas was generated by the catalytic steam reforming of purified biogas, which indicates the possibility of high efficiency electricity generation by SOFCs and methanol manufacturing.

Taleghani and Kia, (2005) outlined the economic, and social benefits of biogas production.

The economic benefits were as follows:

• Treatment of solid waste without long-term follow-up costs

usually due to soil and water pollution

- Increased local distribution of fertilizer, chemical herbicides, and pesticide demand
- Generation of income through compostand energy sales (biogas/ electricity/heat) to the public grid
- Improved soil / agriculture productivity through longterm effects on soil structure and fertility through compost use
- Reduction of land fill space and consequently land costs

The social and health effects associated with biogas include:

- Creation of employment in biogas sector
- Improvement of the general condition of farmers due to the local availability of soil-improving fertilizer
- Decreased smell and scaven gerrodents and birds.

VII. OBJECTIVES

- 1. Optimization of gas production
- 2. Comparison with conventional plants
- 3. Effect of different parameters viz.
- Temperature
- PH
- Total & volatile solid concentration
- Alkalinity
- C: N Ratio
- 4. To increase the production by using
- Additives
- Nutrients
- Nitrogen source

5. Check optimization of gas production at lab scale and field scale.

A. Workplan

This work is conducted in two phases, 1^{st} at laboratory scale and 2^{nd} at large scale in plastic tank.

Source of kitchen waste: The waste used in this study is collected from Hostels & Canteens of PACE ITS. Waste contains the cooked rice, vegetables and non-used vegetables waste. This waste is crushed by mixer grinder and slurry was prepared mixing with water.

Lab scale: In lab scale this experiment was done in 1lit, 2lit& 20litbottles, digester. Here different concentration & combination of wastes are used. Different parameters of input and effluent like total solid, volatile solid, volatile fatty acid, pH, Temperature, Nitrogen, Carbon, Phosphorous will be measured. After that in 20lit. plastic

container study done to check the gas production. *Large scale*: Here on e FRP tank will be used of 5000 lit Capacity from digester.

Here also different parameter will be checked like...

- Total solids-increasing the feed in grate from 100gm to 5kg and to check effect on gas production and effluent quality.
- pH -to check change in pH and control of Ph
- Temperature effect
- Quality and quantity of produced biogas

B. Precautions while collecting sample:

1) Kitchen waste

A separate container for coconut shells, egg shells, peels and chicken mutton bones. These will be crushed separately by mixer grinders. Different containers of volumes 51 to collect the wet waste, stale cooked food, waste milk products. The vegetables refuse like peels, rotten potatoes coriander leaves collected in bags.

2) Installations

Important aspect in smoother running of plant by avoiding the choking of the plant. This occurs due to thick biological waste that not reaches to the microorganisms to digest. The easy answer to this problem is to convert solid wastes into liquid slurry. Mixer can be used to convert solid into slurry.

C. Analysis of Gas Produced In Our Reactor

Syringe method: Syringe method was used for the measurement of amount of methane and carbon dioxide in our gas produced.

A syringe fitted with flexible tube and dilute sodium hydroxide (NaOH) solution was used for carbon dioxide percentage estimation, since Na OH absorbs CO2 but does not absorb methane.

- 1) Procedure followed
- Prepare100mlof dilute sodium hydroxide solution by dissolving granules of NaOH in about 100ml of water.
- Take 20-30 ml sample of biogas produced during experiment into the syringe (initially fill syringe with H2O to reduce air contamination) and put end of the tube into the Na OH solution, then push out excess gas to get a10ml gas sample.
- Now take approximately 20 ml of solution and keep the end of the tube submerged in theNaOH solution while shaking syringe for 30seconds.
- Point it downwards and push the excess liquid out, so that syringe plunger level reaches 10ml. Now read the volume of liquid, which should be 3-4 ml indicating about 30-40% of gas absorbed so we can say the balance of 65-60% is methane.
- If the flame does not burn properly and you get over 50% methane (a reading of less than 5ml of liquid) you must have nitrogen or some other gas present.

Composition of biogas observed as: Methane (50-65%) Carbon dioxide (30-40%) Nitrogen (2 - 3%) Water vapour (0.5%)

VIII. ANALYTICAL METHODS AND CALCULATIONS

A. Total Solids (Ts%)

It is the amount of solid present in the sample after the water present in it is evaporated.

The sample, approximately 10gm is taken and poured in foil plate and dried to a constant weight at about 110° C in furnace.

TS%= (Final weight/ Initial weight) *100

B. Volatile Solids (Vs %)

Dried residue from Total Solid analysis weighed and heated in crucible for 2hrs at 490^oC in furnace. After cooling crucible residue weighed.

VS%=[100-(V3-V1/V2-V1)] *100

V1=Weight of crucible.

V2=Weight of dry residue & crucible.

V3=Weigh to fash & crucible (after cooling)

C. Volatile Fatty Acid (Vfa)

Volatile fatty acids (VFA's) are fatty acids with carbon chain of six carbons or fewer. They can be created through fermentation in the intestine.Examples include: acetate, propionate, and butyrate. There are many titration methods for VFA measurement. Two methods are used in this project.

1) Method1

- Take 100ml sample in beaker
- Filter the sample.
- Check pH of filtrate.
- Take 20ml of filtrate and add 0.1MHCl until pH reaches4
- Heat in the hot plate for 3mins
- After cooling it rate with 0.01 MNaOH to take pH from 4to 7.
- Amount of HCl & NaOH recorded

Total VFA content in mg/l acetic acid= (Volume of NaOH titrated) *87.5

2) Method2

Titration procedure for measurements of VFA and alkalinity according to K app:

- Before analysis, the sample needs to be filtered through a0.45µm membrane filter.
- Filtered sample (20-50ml) is put into a titration vessel, the size of which is determined by the basic requirement to guarantee that the tip of the pH electrode is always below the liquid surface.
- Initial pH is recorded
- The sample is titrated slowly with 0.1N sulphuric acid until pH5.0 is reached. The added volume A1 [ml] of the titrant is recorded.
- More acid is slowly added until pH4.3 is reached. The volume A2[ml] of the added titrant is again recorded.
- The latter step is repeated until pH4.0 is reached, and the volume A3[ml] of added titrant recorded once more.
- A constant mixing of sample and added titrant is required right from the start to minimize exchange with the atmosphere during titration.

D. Calculation scheme according to Kapp

Alk=A*N*1000/SV

Alk=Alkalinity[mmol/l], also referred to as TIC (Total Inorganic Carbon).

A=Consumption of Sulphuric acid ($H_2SO_4, 0.1N$) to titrate from initial pH top H4.3[ml]. A=A1 +A2 [ml].

N=Normality[mmol/l].

SV=Initial sampl evolume[ml].

VFA= (131340*N *B/20) -(3.08*Alk)-10.9

VFA = Volatile fatty acids [mg/l acetic acid equivalents]. N=Normality[mmol/l]

B=Consumption of sulphuricacid ($H_2SO_4, 0.1N$) to titrate sample from pH5.0to pH4.0 [ml], due toHCO₃/CO₂ buffer.B=A2 +A3 [ml]

SV=Initial sample volume [ml]Alk=Alkalinity[mmol/l] *A/TIC-ratio*

The A/TIC- method was developed at theFederal Research Institute for Agriculture (FAL) in Braun schweig, Germany. Used as an indicator of the processstability inside the digester, it expresses the ratio between Volatile Fatty Acids and buffer capacity (alkalinity), or in other words the amount of Acids (A) compared toTotal Inorganic Carbon(TIC).

1) Organic Content

Organic dry matter –weigh the sample and weigh remaining ashes

Organic content= {Mass of TS-Mass of ashes}/Mass of TS

2) Experiment

Different sets of 1 liter & 2liters bottles. 3different sets with different composition are installed as below.

- 200gm cow dung was mixed with water to make 11it slurry which is poured in 11it bottle.
- 50gm grinded kitchen was mixed with 150 gm cow dung and water is added to make 11it solution which is poured in 11it bottle.
- 400gm cow dung was mixed with water to make 2lit slurry which is poured in 2lit bottle.

3) Results

In all of the 3 sets gas production occurs and gas burned with blue flame. Process continues, volatile fatty acids (VFA)are produced which causes the decrease in PH of solution.

IX. COMPOSITION OF KITCHEN WASTE OF PACE ITS & HOSTELS

Average composition of kitchen waste was analyzed on various occasions. Over 50 % of waste was composed of uncooked vegetable & fruit waste. Eggs, raw meat, the main source of pathogens were relatively low in mass at1.5% & 1.2% also about5% of cooked meat was there.

International Journal of Innovative Research in Engineering and Management (IJIREM)

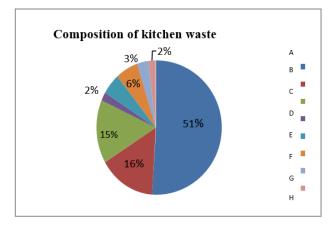


Figure 2: Composition of kitchen waste

- Uncooked fruits & vegetables
- Cooked meat
- Uncooked meat
- Bread
- Teabags
- Eggs
- Cheese
- Paper

E. Discussions

From the result it has been seen that in set2 which contain kitchen waste produces more gas compare to other two set. In set 2 with kitchen waste produce save rage 250.69% more gas than set 1 (with 200gm cow dung) and 67.5% more gas than set 3 (with 400gm cow dung). Means kitchen waste produces more gas than cow dung as kitchen waste contains more nutrient than dung. So, use of kitchen waste provides more efficient method of biogas production.

Table 3: Biogas production in ml

Set no./ day	1 st day	2 nd	3 rd	4 th	5 th	6 th	7 th	8 th	avera ge
1	30	35	20	10	-	40	25	10	23.75
	80	150	120	50	-	60	90	115	89.37
3	85	75	58	35	I	20	70	100	60.02

From results it has been seen that pH reduces as the process going on as the bacteria produces fatty acids. Here methanogens bacteria which utilize the fatty acids, is slow reaction compare to other so it is rate limiting step in reaction. In set 2 which contains kitchen waste pH decreases highly means reaction is fast, means hydrolysis and acidogenesis reaction is fast as organism utilize the waste more speedily than dung. And total solid decreases more in set 2.

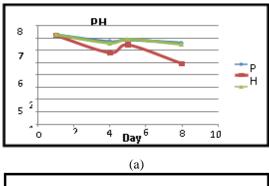
Table 4: pH and total solid concentration of set up.

Comparison with Conventional Bio-		Kitchen Waste Bio-gas System
Gas Plants	0.	5
Amount of feed	40kg +40ltrwater	1.5-2kg+water
stock		
Nature of feed	Cow-Dung	Starchy & sugary
stock		material
Amount and nature	80ltr,sludge	12ltr,watery
of slurry to be		
disposed		
Reaction time for	40days	52hours
full		
Utilization of		
feedstock		
Standard size to be	4,000lit	1,000lit
installed		



Figure 3: Gas production V/s day for three sets

Graph Analysis - It can be seen from the graph that gas production increases first upto day 3 but then it starts decreasing as acid concentration increases in the bottles and pH decreases below 7after 4-5 days' water was added to dilute which increases the pH, gas production again starts increasing. Therefore, we can in ferthat acid concentration greatly affects the biogas production.



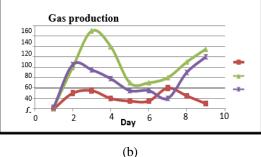


Figure 4: Gas production V/s day for three sets

Figure 4 shows that first the pH is on higher side, as reaction inside the bottles continues it stars decreasing and after day 3 it becomes acidic. Then water added to dilute and thus pH increases.

F. Procedure And Start Up

EXPERIMENT 3(N): Fresh cow dung was collected and mixed with water thoroughly by hand and poured into20 lit. digester. Content of previous experiment was used as inoculum. As it contains the required micro-organism for an aerobic digestion. After the inoculation digester was kept for some days and gas production was checked. After some day's kitchen waste was added for checking gas production.

EXPERIMENT 3(O): This digester contains the following composition.

- 20lit digester.
- Cow dung + inoculums + water added.
- Cow dung- 2.5lit
- Inoculum-3.8lit
- Water–13.5lit
- PH-5.02
- NaOH & NaHCO3 added to increase / adjust pH.

X. RESULTS

From the experiment we are able to produce around 10 lit of biogas daily in a 20 lit reactor(digester). According to our purpose of our project we were trying to design reactors of 1000 lit for each and every hostel of PACE ITS. (at the backyard of the mess, using kitchen waste directly as a feedstock)

Hence, we conclude that we can produce 650 lit of biogas daily in 1000 lit reactor, under ideal conditions (like maintaining pH, VFA, Alkalinity, etc.).

A. Comparison of my biogas digester with conventional system

Biogas systems are those that take organic material (feedstock) into an air-tight tank, where bacteria break down the material and release biogas, a mixture of mainly methane with some carbon dioxide. The biogas can be burned as a fuel, for cooking or other purposes, and the solid residue can be used as organic compost. Through this compact system, it has been demonstrated that by using feedstock having high calorific and nutritive value to microbes, the efficiency of methane generation can be increased by several orders of magnitude. It is an extremely user-friendly system.

Table Showing Comparison of Conventional Biogas and Kitchen Waste Biogas System

In a kitchen waste biogas system, a feed of kitchen waste sample produces methane, and the reaction is completed in 52 hours. Conventional bio-gas systems use cattle dung and 40kg feed stock is required to produce same quantity of methane.

XI. CONCLUSION

The experimental study on biogas production from kitchen waste highlights the immense potential of this environmentally friendly energy source. As society continues to seek sustainable solutions to the everincreasing energy demand and environmental concerns, biogas production from kitchen waste emerges as a promising pathway towards a greener and more sustainable future. By harnessing the power of kitchen waste, we can pave the way for a circular economy where waste is transformed into valuable resources, making significant strides in the journey towards a cleaner and more sustainable planet.

CONFLICTS OF INTEREST

The authors declare that they have no conflicts of interest.

REFERENCES

- [1] Kale, S.P and Mehele, S.T. kitchen waste-based biogas plant.pdf. Nuclear agriculture and Biotechnology/Division.
- [2] Karve.A.D. (2007), Compact biogas plant, a low cost digester for biogas from waste starch. http://www.artiindia.org.
- [3] Karve of Pune A.D (2006). Compact biogas plant compact low-cost digester fromwaste starch.www.bioenergylists.org.
- [4] Shalini sing, sushilkumar, M.C. Jain, Dinesh kumar (2000), the increased biogas production using microbial stimulants.
- [5] Hilkiah Igoni, M. F. N. Abowei, M. J. Ayotamuno and C. L. Eze (2008), Effect of Total Solids Concentration of Municipal Solid Waste on the Biogas Produced in an Anaerobic Continuous Digester.
- [6] Tanzania Traditional Energy Development and Environment Organization (TaTEDO), BIOGAS TECHNOLOGY-Construction, Utilization and Operation Manual.
- [7] The University of South ampton and Green Finch Ltd.– Biodigestion of kitchen waste A comparative evaluation of mesophilic and thermophilic biodigestion for the stabilization and sanitization of kitchen waste.
- [8] RanjeetSingh, S.K.Mandal, V.K. Jain(2008), Development of mixed inoculum for methane enriched biogas production
- [9] Kumar, S., Gaikwad, S.A., Shekdar, A.K., Kshirsagar, P.K., Singh, R.N. (2004). Estimation method for national methane emission from solid waste 1 and fills. Atmospheric Environment. 38:3481–3487.
- [10] Jantsch, T.G., Matttiason, B. (2004). An automated spectrop phoyometric system for monitoring buffer capacity in anaerobic digestion processes. Water Research. 38: 3645-3650.
- [11] Thomsen, A.B., Lissens, G., Baere, L., Verstraete, W., Ahring, B. (2004). Thermal wet oxidation improves sanaerobic biodegradability of rawand digested biowaste. Environmental Science and Technology. 38:3418-3424.
- [12] Meres, M., Szczepaniec-Cieciak, E., Sadowska, A., Piejko, K., Oczyszc zania, M.P., Szafnicki, K. (2004). Operational and meteorological influence on the utilized biogas composition at the Barycz landfill site in Cracow, Poland. Waste Management Resource.22:195–201.