# Investigate the Usage of Geosynthetic Material in Highway Pavement Plan

# Mohit<sup>1</sup>, and Er. Susheel Kumar<sup>2</sup>

<sup>1</sup>M.Tech Scholar, Department of Civil Engineering, SBBS University, Khiala, Jalandhar, Punjab, India <sup>2</sup>Assistant Professor, Department of Civil Engineering, SBBS University, Khiala, Jalandhar, Punjab, India

Copyright © 2023 Made Mohit at al. This is an open-access article distributed under the Creative Commons Attribution License, which permits unrestricted use, distribution, and reproduction in any medium, provided the original work is properly cited.

**ABSTRACT-** The geosynthetic fortification is one of the procedures taken to upgrade their life span and productivity to diminish the corruption of these structures. The most thought behind this proposal centers on to display and talk about the different discoveries from a number of investigates on using the geosynthetics within the adaptable asphalts. The different employments of geogrids which are partition, strain absorbing, and support specialist in asphalt structures which can be examined in this proposition. Weaker soils which are generally clayey and broad in nature and are subsequently having lesser quality characteristics. By utilizing geogrids in this sort of soil which increment the solidness and stack carrying capacity of the soil by fragmentary interaction between the soil and geogrid fabric progressing dark cotton soil. The different loads that are coming onto the street surface is transfered underneath the supporting subgrade. In this work the locally accessible subgrade soil of street is progressed by the expansion of geogrid fabric in different layers from the foot layer and the foremost reasonable layer for laying of geogrid situation will be dissected. Geogrid has moreover been utilized to ponder the headways in properties of broad soils which has moreover been considered.

**KEYWORDS-** Specific Gravity, Liquid and Plastic Limit of Soil, Standard Proctor Compaction, Geogrids, Bitumen,

## I. INTRODUCTION

A street pavement may be a structure composed of superimposed layers of built materials over the normal soil subgrade, the essential reason of which is to convey the loads connected to the subgrade of the soil [1]. The pavement structure ought to be able to supply a suitable riding quality surface, adequate slide resistance, great character-reflecting light and moo clamor contamination [2]. A great street organize is the basic foundation for speeding up the cycle of progression by organizing and opening up regressive areas for exchange and hypothesis. so that they don't outperform the sub-grade bearing control [5].

#### A. Background of pavements

For certain cases, tall quality totals are progressively unprecedented and expensive to wind up. Standard adaptable necessities on clearing require best enduring totals within the adaptable pavement. Locally available totals don't meet particular prerequisites in an expanding number of occurrences, and totals that meet the judgments must be

transported to the location at impressive expense [4]. The utilization of negligible totals in adaptable asphalt development is exceptional compared to other reactions to tall black-top advancement costs and a nonappearance of quality total sources [6]. A broad meaning of a negligible total is "any total that isn't regularly usable on the grounds that it doesn't have the qualities required by the assurance, however may well be utilized viably by changing standard asphalt plan and development Strategy [8]. The utilize of nearby available negligible materials is exceptionally alluring on a everyday premise never the less, the alternative of utilizing or dismissing such materials can as it were be made after a full assessment. The choice ought to be based on an assessment of the fabric qualities and how those qualities can influence the asphalts plan execution and development [9-10]. Potential issue locales must be distinguished unmistakably, something else all normal cost save reserves are misplaced [12]. This consider will endeavour to characterize the impact of utilizing minimal totals in adaptable asphalts in terms of building. Procedures will be tried to make strides the execution of negligible sums to the point of standard sums [15].

#### **B.** Sorts of Pavements

There are two sorts of pavements

- Rigid pavements.
- Flexible pavements.
- 1) Rigid Pavements

Rigid pavements are by and large more grounded and more tough and can stand up to the vehicular loads effortlessly without disappointment, but their starting fetched is exceptionally tall, coming about in higher development fetched [6]. (shown in fig. 1)

In rigid pavement, stack is dispersed by the piece activity, and the pavement carries on like a flexible plate resting on a gooey medium. Rigid pavements are developed by Portland cement concrete (PCC) and ought to be analysed by plate hypothesis rather than layer hypothesis, expecting a flexible plate resting on viscous foundation [8-10]. Plate hypothesis could be a disentangled adaptation of layer hypothesis that accept the concrete piece as a medium thick plate which is plane some time recently stacking and to stay plane after stacking [12].

#### International Journal of Innovative Research in Engineering and Management (IJIREM)

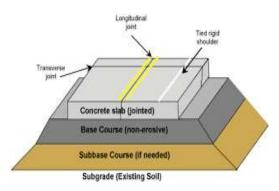


Figure 1: Rigid Pavements

#### 2) Flexible Pavements

Flexible pavements are ordinarily favored over rigid pavements due to moo initial cost. It centers on moving forward the flexible pavement by making strides its layers with the assistance of geogrids [6]. On the other hand, endeavors of decreasing the thickness of pavement layer to create a financial development will lead to early harm to the pavement which in turn will make the street unserviceable inside a brief period after development. Utilize of geogrids is thought for street development to make strides the execution of streets [10-12]. Shown in fig 2.

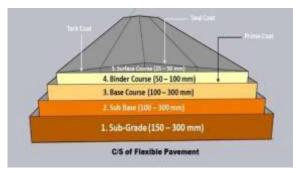


Figure 2: Flexible Pavement

#### C. Geogrids, Applications and Its Sorts

A Geo-Grid may be a polymeric structure shaped by bonding polymer strips at their cross strips within the frame of a made sheet [7]. It was to begin with utilized for street development in US State South Carolina in 1930 and for disintegration control in 1960 in Europe as well as U.S.A in 1969. A geogrid is geosynthetic fabric utilized to fortify soils and comparative materials [16]. Geogrids are commonly utilized to fortify holding dividers, as well as subbases or subsoils underneath streets or structures. Soils drag separated beneath pressure. Compared to soil, geogrids are solid in pressure [18].

#### 1) Geogrid Applications

It has been portrayed geosynthetics as planar items made from polymeric materials which are utilized with materials related to different characteristic materials. Geosynthetics are natural materials utilized for territory stabilization [13]. These are ordinarily polymeric materials utilized to unravel issues with the gadgets. It covers eight major sorts of items. They are moreover appropriate for utilize in uncovered applications [15]. It incorporates a wide run of Geosynthetics materials and are accessible in assortment of shapes and surfaces. Such items have differing employments and are basically utilized in numerous commercial, geotechnical, interstates, hydrodynamics, private building, etc counting airbase, railroads, banks, seepage, store, conduits, dam, surge security, composite liners, rubbish covers, and water system [14].

- 2) Geogrids are Classified as
- a) Biaxial Geogrids
- b) Uniaxial geogrids

#### Biaxial Geogrids

Here the extending is performed in both bearings when punching polymer sheets. Hence the malleable quality work is given similarly to both the transverse and longitudinal bearings. Its Basic to construct [8]. The Geogrid can be built beneath any climate conditions. Which makes it indeed more requesting. The Biaxial geogrids were utilized amid this venture [13] (shown in fig.3)




Figure 3: Biaxial Geogrid

### Uniaxial Geogrids

Such geogrids are moulded within the longitudinal heading by extending ribs. So, in this circumstance, within the longitudinal heading, the material contains a tall ductile quality than within the transverse heading [8-13]. Shown in fig.4




Figure 4: Uniaxial Geogrid

#### **II. OBJECTIVES**

This study's fundamental objective is to construct a steady rock to utilize minimal totals to develop the best and slightest fetched of streets. It isn't a clear assessment because it cannot be measured in money related terms with a couple of perspectives alone. In this investigation, which may be a chip weathered shake shaped naturally with distinctive extents of residue and clay, numerous aggregates are found in India among them is utilized.

- 1. To make the streets tough by utilizing geogrids.
- 2. To maximize the quality and strength of roads and streets.
- 3. To maximize the benefit life of roads and streets.

## III. MATERIALS AND METHODOLOGY

## A. Geogrids

A Geo-Grid may be a polymeric structure shaped by bonding polymer strips at their cross strips within the frame of a made sheet [7]. It was to begin with utilized for street development in US State South Carolina in 1930 and for disintegration control in 1960 in Europe as well as U.S.A in 1969. A geogrid is geosynthetic fabric utilized to fortify soils and comparative materials [16]. Geogrids are commonly utilized to fortify holding dividers, as well as subbases or subsoils underneath streets or structures [18].

## B. Geogrids are Classified as

- Biaxial Geogrids
- Uniaxial geogrids

## 1) Biaxial Geogrids

Here the extending is performed in both bearings when punching polymer sheets. Hence the malleable quality work is given similarly to both the transverse and longitudinal bearings. Its Basic to construct [8]. The Geogrid can be built beneath any climate conditions. Which makes it indeed more requesting. The Biaxial geogrids were utilized amid this venture [13]. (Shown in fig 5).




Figure 5: Biaxial Geogrid

## 2) Uniaxial Geogrids

Such geogrids are moulded within the longitudinal heading by extending ribs. So, in this circumstance, within the longitudinal heading, the material contains a tall ductile quality than within the transverse heading [8-13]. (Shown in fig 6).




Figure 6: Uniaxial geogrid

## C. Bitumen Emulsion

Bitumen Emulsion as a rule includes bitumen dots suspended in water. Most emulsions are utilized for surface medicines [15]. In any case of moo consistency of the Emulsion when held out from hot related Bitumen, the Emulsion features a not as well destitute way and spreading cap [17]. (Shown in fig 7).



Figure 7: Bitumen Emulsion

# IV. RESULTS AND DISCUSSION

## A. Specific Gravity Test

Specific Gravity Calculation and Perceptions (Shown in Table 1 and figure 8,9)

 Table 1: Different Perceptions and calculations for Specific

 Gravity of Soil

S. N	Observations and	Determination No.				
0.	Calculations	1	2	3		
	Observation					
1	Pycnometer No.	1	2	3		
2	Room Temperature in °C	Room Temperature in °C 31 31		31		
3	Mass of empty Pycnometer 18.57 18.50 (M <sub>1</sub> )		18.50	18.62		
4	Mass of Pycnometer + dry soil (M <sub>2</sub> )	28.57	28.50	28.62		
5	Mass of Pycnometer + soil + water (M <sub>3</sub> )	90.88 90.70		91.02		
6	Mass of Pycnometer + water (M4)	84.74	84.00	84.83		
Calculations						
7	M2 –M1	10	10	10		
8	M3 – M4	6.14	6.2	6.19		
9	Calculate G using formula (M2-M1) / [(M4-M1)- (M3- M2)]	2.59	2.63	2.62		

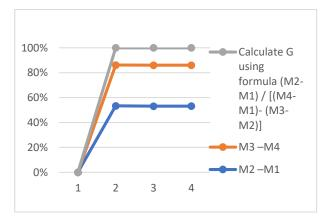


Figure 8: Specific Gravity Test

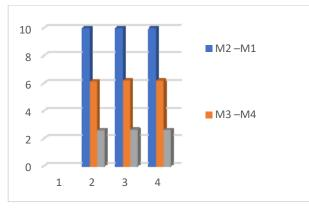


Figure 9: Specific Gravity Test



Calculation for Liquid Limit of Soil Shown in (Table 2 & figure 10,11)

Sr. No.	DESCRIPTION	Α	B	С	
1	No. of blows	15 25		35	
2	Container No.	1 2		3	
3	Wt. of container (W0) + Soil (W1)	2/10 011/		26.6	
4	Wt. of container +dry Wt. of soil in gram (W2)	19.2	19.2 23.7		
5	Water Wt. (W2- W1) in grams	8.4	8.0	7.2	
6	Dry soil (W2-W0)	11.5	12.6	12.1	
7	Water content (W) in percentage	73.0	63.5	59.5	

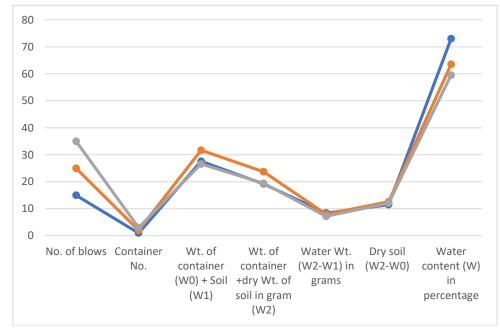


Figure 10: Liquid Limit of Soil

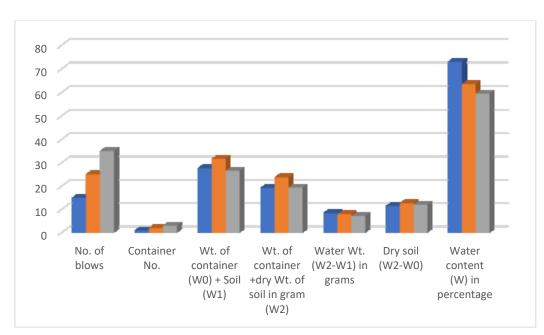


Figure 11: Liquid Limit of Soil

## C. Calculation for Plastic Limit of Soil

Calculation for Plastic Limit of Soil Shown in Table 3 Figure 12, and 13).

S. No.	DESCRIPTION	A B		
1	Container No.	1 2		
2	Container Wt. Moist Soil (W1) g	2.5 1.45		
3	Container Wt. + Dried soil (W2)	1.9 1.12		
4	Wt. of Water (W1-W2)	0.6 0.33		
5	Dried soil Wt. in gram	2.9	2.1	
6	Water content (Wp) in %age (W1-W2) / dry soil *100	20.68 15.71		
7	Average plastic limit (Wp)	18.19		

Table 3: Observation and Calculation for Plastic Limit of Soil

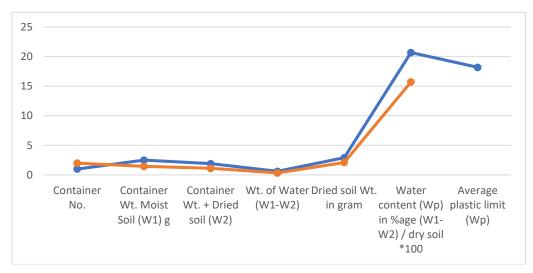
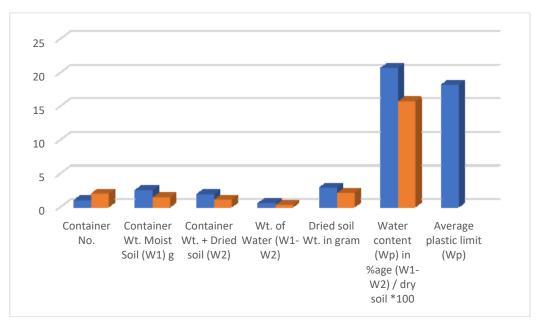
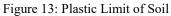


Figure 12: Plastic Limit of Soil





Average plastic limit = 18.19therefore, Plasticity Index IP: Liquid Limit – Plastic Limit = 65.33-18.19 = 47.14 which is IP > 17 ie, the soil could be an Exceedingly Plastic Soil.

## D. Standard proctor compaction test

- Type of tested soil is residue low versatility brown colour with a few of fine sand and its particular gravity is Gs = 2.46
- The standard proctor shapes a contains a volume 1000 cm3

Standard Observation and Calculation for Standard Proctor Compaction Test Shown in (Table 3 & Figure 14,15)

r			TATO	MO	CTUDE				
STANDARD COMPACTION TRIALS			MOISTURE CONTENT DETERMINATION						
S.No.	Wt. of	Weight of	Compacted	Can	Wt. of	Wt. of	Wt.	Wt.	Wt. of
	mould, (g)	mould +	soil, (g)	no.	can,	wet	of	of	dry soil
		compacted soil,			(g)	soil,	dry	wet	+ can,
		(g)				(g)	soil,	soil	(g)
							(g)	+	
								can,	
								(g)	
1	3551	5343	1792	Α	40	102	100	142	140
2	3540	5461	1921	В	42	108	101	150	143
3	3552	5441	1889	С	43	100	95	143	138
4	3541	5656	2115	D	40	101	89	141	129
5	3552	5481	1929	Е	45	87	80	132	125
6	3541	5443	1902	F	49	86	74	135	123
7	3540	5464	1924	G	46	109	106	155	152



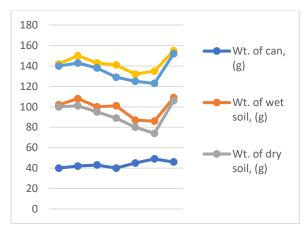


Figure 14: Standard Proctor Compaction Investigation

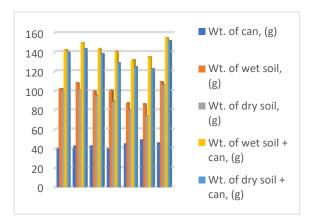


Figure 15: Standard Proctor Compaction Investigation

# V. CONCLUSION

It is obvious that an impressive increment within the CBR esteem of soil with geo-grid fortification is 1.83% and for unreinforced soil and 1.70% for geo-grid fortification. The most noteworthy increment within the CBR esteem was accomplished when geo-grid was put at 3.3H/4 profundity from the best of the example. The load-penetration reactions as gotten from the test studies were analysed in three layers. To understand the useful impact of support whereas conducting modified CBR tests on strengthened soilaggregate frameworks, the biaxial geogrid was set at diverse layers within the form. From the comes about it is obvious that the execution of fortified soil-aggregate frameworks is way better when compared to that of unreinforced soilaggregate frameworks. Since of their tall pliable quality, biaxial geogrid is viable in fortifying the soil-aggregate arrange. The execution of the soil aggregate framework moved forward by geogrid was found to be very tall with that of the unreinforced soil-aggregate framework. It is presently found that the greatest subgrade strength is achieved when it is put at a layer of 3.3H/4

The advantageous comes about of geogrid-reinforced subgrade courses can be utilized to play down total thickness financially. One of the useful effects of geogrids is fortifying the interface between base course and subgrade soil so that it might bear the shear stresses caused at the interface by vehicular loads. The geogrids have an elastic-plastic nature, so that they react rapidly to loads connected with an increment within the versatile module.

- The examination illustrates the quality of the subbase will be balanced by the arranging the geo-grids at diverse layers within the soil
- The fortification of the geogrid sheets makes a difference to progress the quality of weak soils, which is comes about within the tall values of CBR

- The consider appears that by setting the geo-grid to shifting profundity, the concentrated of the subgrade is altogether altered.
- It has been found that the most extreme subgrade concentrated is come to when situated for a layer at 3.3H/4 whereas it encompasses a satisfactory result at H/4 separately.

## VI. FUTURE BENEFITS

Geogrids are utilized for different applications such as street development, railroad stabilization, and soil fortification. Street development is the biggest sort portionof the geogrid advertises. The use of geogrids gives the structure or area with moved forward street surface quality and security of streets, moo support necessities, dispensed with require of over-excavation and transfer of destitute quality soil, high execution of soil moving vehicles, and resistance against awful climate conditions such as overwhelming downpours. In expansion, the utilize of geogrids is naturally secure, because it makes a difference in decreasing carbon outflows. Need of mindfulness of geogrids acts as a key challenge to the development of geogrid advertise. The development standards within the developing economies don't join geogrids as a fundamental development fabric. In expansion, disgraceful quality control within the creating nations influence the generally geogrid showcase.

#### **CONFLICTS OF INTEREST**

The authors declare that they have no conflicts of interest

#### REFERENCES

- Mehndiratta H.C, "Correlations amongst Strength parameters of soil reinforced with geotextile, "HRB No 49, Indian Roads Congress, 13-24. (1993).
- [2] R. M. Koerner, "Designing with Geosynthetics, "Available: Amazon.com Volume 1," 2005. [Online]. [Accessed 2 June 2014].
- [3] A. C. Lopes, "Definition of Geosynthetics: Geosynthetics in engineering," 2008. [Online]. Available:http://www.woodhead.com/geosynthetics/ [Accessed 2 March 2014].
- [4] D. T. Bergado, "Tsunami devastations and reconstruction with Geosynthetics," 2005. [Online]. Available: http://www.freelibrary.com [Accessed 2 March 2014].
- [5] A. Olawale, "Use of geosynthetics in road construction," Department of Civil Engineering, Federal University of Technology [Online]. Available: Http://www.google. Com/google books. [2011]
- [6] Rimoldi. P., "Geosynthetics-reinforced pavement System: testing and design., Proceedings of Geosynthetics, 97, 549-604. (1997)
- [7] Kumar. P. S., ", Effect of geotextile on CBR strength of Unpaved Road with soft subgrade, "Electronic Journal of Geotechnical Engineering (EJGE), 17, 1355 – 1363. (2012).
- [8] Al-Abdul Wahhab, "progression of Marl and Dune Sand for Highway Construction in Arid Areas, potential and Environment", Vol. 32, No. 3, pp. 271-279. (1997).
- [9] Al-Abdul Wahhab, "Stabilization of Dune Sand Using Foamed Asphalt, Geotechnical Testing Journal, GTJODJ, Vol. 25, No. 2, pp. 168–176. (2002).
- [10] Ahlrich, R.C., "subsidiary Aggregates in Flexible Pavements, Background Survey and Experimental Plan" US Army Engineer Waterways Experiment Station Geotechnical Laboratory. (1993)

- [11] Brandl, H., "Quality Requirements and Tests for Earthworks and Granular Bases", only Accessible in German, Proceedings of an International Meeting, (Road Research Society), pp. 15-43. (1977).
- [12] Brown, S.F., "A Study of Cement Modified Bitumen Emulsion Mixtures" Annual Meeting of the Association of Asphalt Paving Technologist. (2002).
- [13] Signoret. C., "recovering the compressive strengths of coldmix asphalt using asphalt emulsion modified by polyvinyl acetate" Construction and Building Materials 21, pp. 583– 589. (2007)
- [14] Choudhary. R., "utilization of Cold Mixes for Rural Road Construction" International Conference on Emerging Frontiers in Technology for Rural Area (EFITRA), Proceedings published in International Journal of Computer Applications (IJCA). (2012).
- [15] Darter M.I., "Recommended Pavement Design Apps list", TRB Paper, Part of National Cooperative Highway Research Program, Project, pp. 1-32. (1997).
- [16] Zafar Marge, "Soil Test Methods: "Determining Unconfined Compressive Resistance" IS:2720(Part10), New Delhi-110002. (1973).
- [17] Visser A.T., "Towards a mechanistic structural design procedure for emulsion-treated base layers" Journal of the South African Institution of Civil Engineering, 46(3), pp. 2– 8. (2004).
- [18] Niazi Y., ""Effect of Portland cement and lime additives on properties of cold in-place recycled mixtures with asphalt emulsion" Construction and Building Materials 23, pp.1338– 1343. (2009).
- [19] Sharples, G., "A comparative study for improving the mechanical properties of cold bituminous emulsion mixtures with cement and waste materials" Construction and Building Materials 36, pp.743–748. (2012).
- [20] Angel del Val, M., "Mechanical properties and behaviour of in situ materials which are stabilised with bitumen emulsion" Road Materials and Pavement Design, Vol. 14, No. 2, pp. 221–238. (2013).